

2021 Motorcycle Crash Data









# 2021 Motorcycle Crash Data

Eva Shipp, PhD & Emily Martin, MS Center for Transportation Safety Texas A&M Transportation Institute

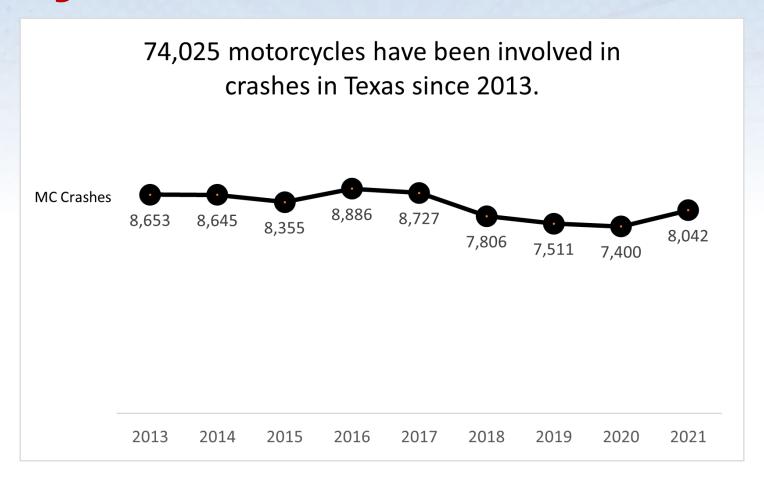








## **Motorcycle Crash Trends**



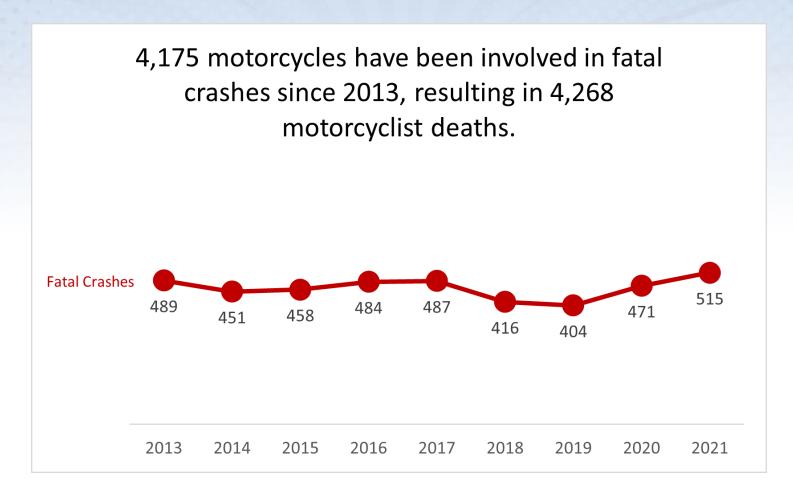








#### **Fatal Crash Trends**





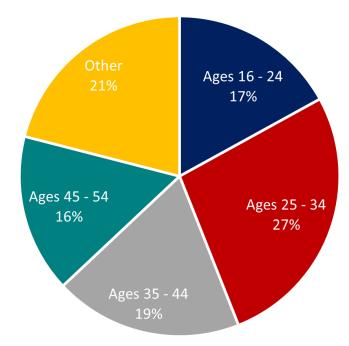


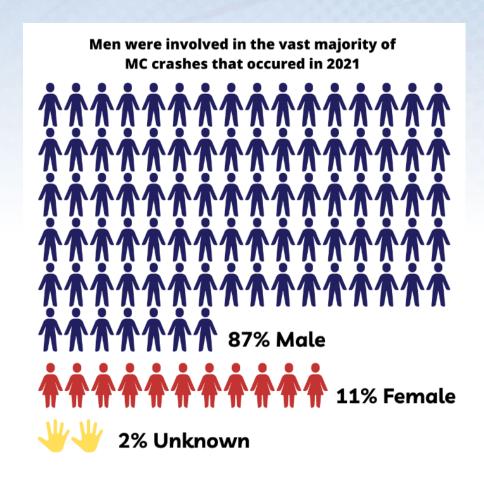




#### Who's involved?

While those between the ages of 25 - 34 are most frequently involved in crashes, all age groups are at risk.





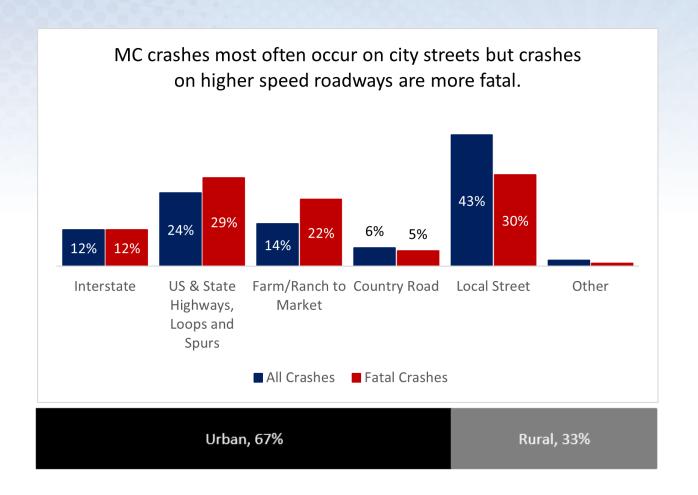









## Where are crashes happening?













## How many vehicles are involved?

- 56% of MC crashes involved two vehicles
- Multi-vehicle collisions most often occurred when at least one vehicle was:
  - Turning Left (19%)
  - Going Straight (10%)
  - Sideswipe (7%)



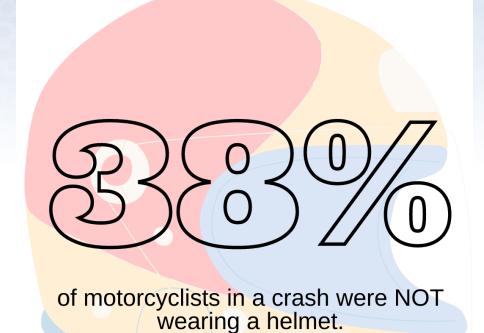


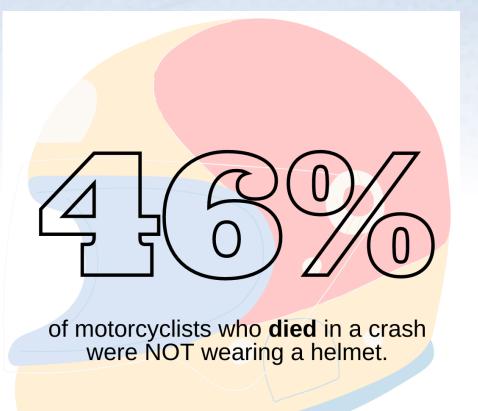






## Are riders protecting themselves?













# Are riders impaired?



- Average BAC for a motorcyclist with a reported BAC greater than zero: .158
- Of motorcycle drivers with BAC of .08 or greater, the average test result was .172 (min: .08; max:.338)









## Are riders going too fast?

- 10% of MC crashes involved speed (unsafe speed and speeding over limit)
- In half of these crashes, the motorcyclist ran off the road and struck a fixed object

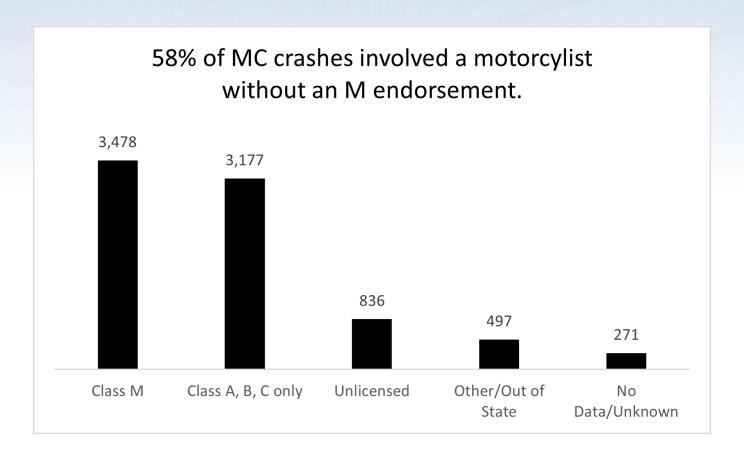








#### Do riders have their M license?











#### **Additional Resources**

- www.LookLearnLive.org standing reports
- www.TexasTRCC.org TxDOT resource which helps to identify districts with over-representation for different types of crashes (MC coming soon)
- 2021 Motorcycle Data Presentation











Eva Shipp, PhD

E-shipp@tti.tamu.edu

**Emily Martin, MS** 

<u>E-martin@tti.tamu.edu</u>

**Texas A&M Transportation Institute** 

3135 TAMU College Station, TX 77843-3135

info@tti.tamu.edu

#### Follow us on social media













